9 9

9 9 9 9

```
\mathbf{C}
                               O
                        *E
                                                     (
      \mathbf{L}
                                    PKABH (PKAE
      N
                   /, (, , , F
       P
                                                     *E
                   N
                               CNA
              O
                                                                    *P
          Q
                             2(., -4*O
                                                               F
        /, (, , , F
                                              \mathbf{F}
                                                                                *@
                                * O
                            2(.,-4(./615 FOP*
                     <u>@</u>
         \mathbf{L}
                             \mathbf{F}
                      GO
                                                                                 (@
                   (O
                            PI L )
           >
           K
                                                       F (
                                              A
                                                                               A
                                                                           * Q
  'Q
                             F
                                                                  O
                                                  O
                                                                 K
                                                          O
                                                                          \mathbf{O}\mathbf{I}
                                                                          P (D
   \mathbf{E}
G I
    DOE
            \mathbf{C}
```

 \mathbf{E}


F

P

*

Prior to the application, every applicant must contact one of the academic staffs with whom the applicant wishes to study at Hiroshima University. ${\bf P}$

*



*

```
2* B
                     6. 4. (, , , F
      A
                 6 . 23(5, , F
      Ρ
                   1/1(4, , F
     A
                                                              ., -4*O
                                     (
                                                                                          * @
                                                                               *O
                    \mathbf{C}
          F
                                  Ι
                                                     O
3* K
      P
                                            \mathbf{F}
      \mathbf{E}
                                                                                                   (
                                                                                         D
      Q
                              *E
          \mathbf{Q}
                  0
                                   K
                                             \alpha
                          0
4*
            O
                  K
    O
    \mathbf{C}
              O
                                 O
                                            Ι
                                                       \mathbf{O}
    D
               Q
              (D
    -)/)- G
                                        (3/5)41/, F
                                )D
    TEL:082-424-7008, 7009 (Inside Japan) +81-82-424-7008,7009 (Outside Japan)
              ) )
                                              ) * *
                                ) * * + +
    QNH6
               <del>0+</del>
```

Online Application

Procedure of Online Application You can find the Q&A page on the web site.

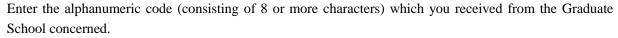
(1) Access to the Top Page of the Online Application

The Online Application Page is only accessible via the Entrance Examination Information Web Site of Hiroshima University.

> Hiroshima University Entrance Examination Information Web Site https://www.hiroshima-u.ac.jp/en



(If you have, otherwise, skip (2)) Enter the Account



* Some examination type require the Account which Graduate School gives applicant

Enter the Details for Application

Choose Examination type, Graduate School or Major, etc.

(4) **Enter Personal Information**

Follow the instructions on the screen and enter your name, address, etc.

(5) Check details

Confirm the contents of application details and personal information.

(6) Confirmation of required documents

A list of the necessary documents will be displayed. Check it, and prepare the documents.

It is possible to upload digital photos*. Follow the instructions on the screen, transform the uploaded photo to the ID photo format, and submit it via internet.


*The digital picture must be of the upper half of the body, without head coverings and showing you facing the camera. The photograph (monochrome/color) must be not more than 3 months old.

Pay

Choose the method of payment from the following list:

For applications from outside Japan, only credit card payments can be accepted.

- 1. Credit Card (VISA MasterCard JCB AMERICAN EXPRESS Diners Club)
- 2. Convenience Store 7-Eleven, LAWSON, MINISTOP, FamilyMart, CircleKSunkus, Daily Yamazaki, Seicomart
- 3. Banking ATM Pay-easy
- 4. Online Banking







(8) Initial registration process complete

(The Online Application Procedure is not Completed yet)

Your Application Number not identical to the number will be issued. Do not miss to make a note of it, or to print the on-screen information.

The application number is needed for confirming the application details later, and for sending the application documents by post.

Those who choose convenience stores or ATM Pay-easy as the method of payment, please make a note of the **information needed for the payment of the application fee (various numbers)**

<Note>

You cannot complete an application procedure just by completing the application registration and paying the application fee. It is necessary for you to send the necessary documents by simple registered mail (or EMS: Express Mail Service) no later than the deadline.

(9) Send the Application Documents by post

For applications from outside Japan

Prepare an envelope for sending and send application documents by express mail.

Write the **application number** and the postal code, the address, and the name of the applicant on the envelope. Send the documents to the address shown below by the fastest international mail such as EMS, FEDEX or DHL

ADDRESS: Student Support Office, Graduate School of Advanced Sciences of Matter,

Hiroshima University

1-3-1 Kagamiyama Higashi-Hiroshima, Japan Post Code: 739-8530 Tel: +81-82-424-7009

For applications from inside Japan

Prepare an envelope for sending and send application documents by simple registered mail. From the registration completion screen, open the label of address and print it. Paste the printed label on an envelope (Square Type 2; 24cm×33.2cm).

It is strongly recommended that you print the label of the address to be pasted on the envelope. If it's not possible, write the information provided on the label (the postal code, the address and the addressee of the destination, the **application number**, the examination type, graduate school / major names, etc. of your choice, the postal code, the address, and the name of the applicant) directly on the envelope. Write (simple registered mail) vertically in red (or ask a post office counter clerk to put the seal on the envelope).

Sample of English ver.



Sample of handwritten envelope (only if printing is impossible)



739-8530

1-3-1 Kagamiyama Higashi-Hiroshima, Hiroshima



留

Student Support Office, Graduate School of Advanced Sciences of Matter Hiroshima University

> application number: type of exam department name and address of applicant

(10) Payment of the Application Fee

Make a payment following the payment method you've selected in the procedure " (7) Pay". As for the

completion of the application registration.

The application fee once remitted will not be refunded.

In addition to the application feeig ((ppl)4(i543)</MCETC BT1)5(not)5(beppl) F4to lica¥ 32/ling (en-S)>> BDC

Payment can be made by ATM with a "Pay-easy mark" at any of the usable financial institutions listed below:

As for the usable financial institutions, check "List of usable ATM" on the following web page: http://www.well-net.jp/multi/financial_list/index.html

Examples of usable financial institutions

Hiroshima Bank, Hukuoka Bank, Japan Post Bank Mizuho Bank Resona Bank, Sumitomo Mitsui Bank, etc.

Payment procedure

At the ATM, please select "payment of taxes/charges" or "Pay-easy", and complete the procedure.

(4) Online Banking (For applications from inside Japan)

You can use city banks, regional banks, Shinkin banks, credit unions, worker's credit unions, agricultural cooperatives, and fishery cooperatives etc. A prior application at the financial institution is needed. In addition, Rakuten Bank, The Japan Net Bank, Jibun Bank, and SBI Sumishin Net Bank are also usable. In this case, you have to open an account at the financial institution in advance.

Payment procedure

- 1 Open the application registration completion screen.
- 2 P
- 3 Select the financial institution you've made a contract with for online banking. Conduct the necessary procedure after performing log-in.

This is the end of the online application.

If you have any questions about the operation of online applications, etc. please contact the following help desk:

Online Application Solgie Desk

(Japanese Speaking Only)